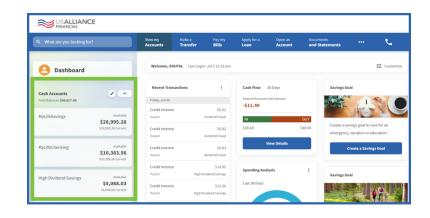
# Digital Banking View Account Details

To view your account details you will need the appropriate credentials to login to your account.

### Step 1:

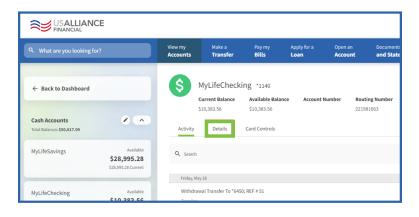
Start by clicking an account from the **Dashboard** in the left side bar.

USALLIANCE FINANCIAL<sup>®</sup>



#### Step 2:

Once the account activity page has populated, select **Details**.

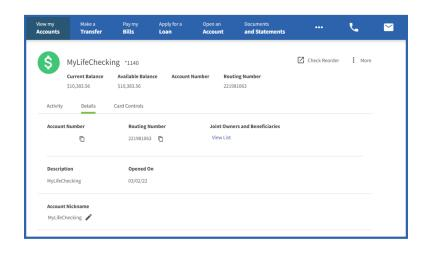


# Step 3:

The following details will be displayed regarding the selected account:

- Account Number
- Routing Number
- Joint Owners and Beneficiaries
- Description of account
- Opened On date
- Account Nickname
- Additional information based on account type

# **USALLIANCE.ORG**



### 🖸 🚯 @USALLIANCE

